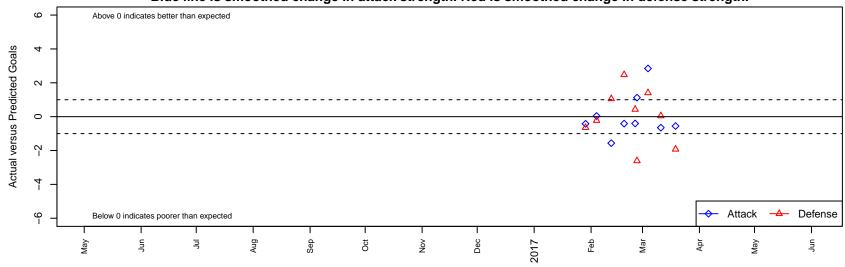
THUSC Hornets B01

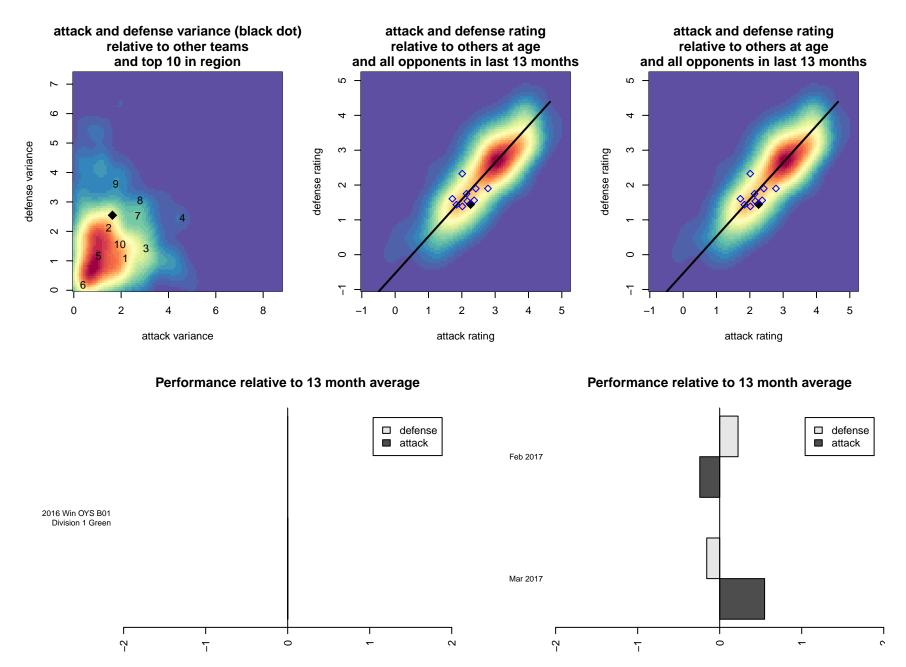
Tualatin Hills United SC Beaverton, OR B01 total strength=1335 attack=9.61 defense=4.25 spr league = Win OYS B01 Div 1 Green alt names used: THUSC 01B United Hornets Venues played: 2016 Win OYS B01 Division 1 Green

THUSC Hornets B01

Dots are actual minus expected GF (blue circles) and GA (red triangles).

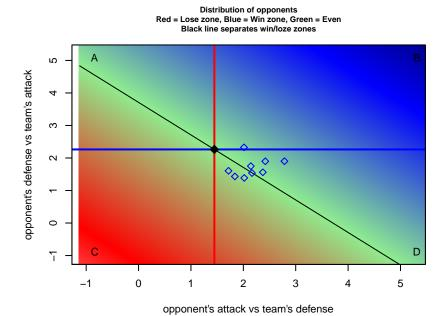
Blue line is smoothed change in attack strength. Red is smoothed change in defense strength.





average number of goals per game relative to expected

average number of goals per game relative to expected



olot. A=Neither has attack advantage, B=Opponent has both attack and defense advantage, C=Opponent has both attack and defense disadvantage, D=Both have

date	home		away		venue	pred.home	pred.away
2017-03-19	Capital FC Timbers Red B01	4	THUSC Hornets B01	2	2016 Win OYS B01 Division 1 Green	2.07	2.55
2017-03-11	Eastside Timbers Black B01	2	THUSC Hornets B01	1	2016 Win OYS B01 Division 1 Green	2.04	1.65
2017-03-04	Columbia United Hermiston Heat B01	1	THUSC Hornets B01	5	2016 Win OYS B01 Division 1 Green	2.41	2.15
2017-02-26	THUSC Hornets B01	3	FC Portland White B01	4	2016 Win OYS B01 Division 1 Green	1.88	1.39
2017-02-25	SOSA B01	1	THUSC Hornets B01	2	2016 Win OYS B01 Division 1 Green	1.43	2.40
2017-02-19	NEU Lazio White B01	1	THUSC Hornets B01	1	2016 Win OYS B01 Division 1 Green	3.47	1.41
2017-02-12	THUSC Hornets B01	0	BSC Portland Gold B01	1	2016 Win OYS B01 Division 1 Green	1.57	2.05
2017-02-04	THUSC Hornets B01	1	RVSC Timbers Red B01	2	2016 Win OYS B01 Division 1 Green	0.96	1.77
2017-01-29	THUSC Hornets B01	1	Crossfire Oregon Green I B01	3	2016 Win OYS B01 Division 1 Green	1.42	2.35